MASTER'S PROGRAM IN

QUANTITATIVE DECISION MAKING IN ECONOMICS & MANAGEMENT

INFORMATION EVENT



HEADS OF THE PROGRAM



Prof. Dr. Stefan Irnich



Prof. Dr. Florian Hett



Daniela Maier, M.Sc.



Prof. Dr. Thorsten Schank

23.01.2024

GU

LECTURERS INVOLVED



Prof. Dr. Reyn van Ewijk



Dr. Stefanie Brilon



Prof. Dr. Klaus Wälde



Prof. Dr. Daniel Schunk



Prof. Dr. Franz Rothlauf



Prof. Dr. Christopher Koch



Prof. Dr. Andrej Gill



Prof. Dr. Oliver Emrich



Prof. Dr. Andranik Tumasjan



Prof. Dr. Olga Zlatkin-Troitschanskaia



LECTURERS INVOLVED





Prof. Dr. Natascha Nisic (Faculty 02 - Sociology)



Dr. Constantin Weiser (external lecturer)

Jun.-Prof. Dr. Panagiotis Bouros (Faculty 08 - Computer Science)



Prof. Katharina Werhan (German Pension Insurance)

Prof. Dr. Susanne Singer (Uni-Medizin)



Dr. Andreas Berg (Destatis)



Prof. Dr. Matthias Bäcker (Faculty 03, Law)

THIS PROGRAM IS APPROPRIATE FOR YOU IF ...

- you have fun using **computers to analyze data** and to **write up** your own **programs**
- you are interested in strategic decision making based on empirical evidence regarding behavioral and microeconomic mechanisms
- you want to increase your toolkit of **formal methods** to make data-driven decisions

WHAT IS THE PROGRAM ABOUT?

- The program combines three domains:
 - 1. Econometric methods
 - 2. Management Science & Business Intelligence
 - 3. Economic Behavior & Strategy
- Graduates will have profound knowledge in both...
 - 1. Analyzing data
 - 2. Solving decision problems in complex economic environments
- This meets an **increasing demand** on the labor market

CAREER OPPORTUNITES

Wide range of career paths, including

- Data analyst or data scientist or statistician
- Economic analyst in ministries, banks or research institutions
- Management consultant, optimizing business operations
- Market research analyst, analysing consumer behavior
- Business intelligence analyst, optimizing decision-making processes
- Entrepreneur or business owner, leveraging data-driven insights
- Academic career

EXAMPLES OF EMPLOYMENT POSSIBILITIES

Google Careers

Data Scientist, Ads Metrics

🏨 Google 🛛 🖓 In-office: Zürich Switzerland 🕕

- Master's degree in a quantitative discipline (e.g., Statistics, Operations Research, Bioinformatics, Economics, Computational Biology, Computer Science, Mathematics, Physics, Electrical Engineering, Industrial Engineering) or equivalent practical experience.
- Experience with statistical software (e.g., R, Python, MATLAB, pandas) and database languages (e.g., SQL)
- Experience with statistical data analysis such as multivariate analysis, stochastic models, sampling methods

Dassault Systemes Deutschland GmbH

Operations Research Scientist (m/f/d) DELMIA Quintiq

S DASSAULT

📀 Düsseldorf 🔄 Feste Anstellung 🕔 Vollzeit 詰 Erschienen: vor 3 Wochen

- Relevant background in algorithmic techniques in operations research and/or artificial intelligence (linear programming, genetic algorithms, heuristic search techniques, logic programming, etc.).
- Master's degree in Operations Research, Computer Science, Mathematics, Econometrics, Artificial Intelligence, or similar.
- Your strong analytical skills complement your nature to challenge boundaries and think outside the box

Ökonom, Volkswirt, Economist, Economic Consulting Frankfurt am Main/Berlin, Germany



Sie wollen Ihre soliden quantitativen Fähigkeiten und Ihr ökonomisches Verständnis auf konkrete Fragestellungen und Herausforderungen unserer Kunden anwenden. Die erfolgreiche Bewerber*in wird an allen Aspekten eines Kundenauftrags arbeiten, einschließlich der Erstellung von Angeboten, des Projektmanagements, der analytischen Arbeit und der Übermittlung der Ergebnisse an die Kunden. Wir suchen Kandidat*innen für verschiedene Bereiche, darunter Klimawandel, digitale Märkte, Bauwesen, Wohnungsbau, Analyse der wirtschaftlichen Auswirkungen von Politikmaßnahmen, Wirtschaftsmodellierung und Szenarioanalyse

- Erfahrung in der Durchführung ökonometrischer Analysen (wünschenswert)
- Gute Präsentations- und Schreibfähigkeiten
- Ausgezeichnete Kenntnisse in Microsoft Excel, Word und PowerPoint
- Programmierkenntnisse in Stata, Python oder R oder Bereitschaft, sich diese anzueignen

EXAMPLES OF EMPLOYMENT POSSIBILITIES

DAIMLER.

Bosch Gruppe

BOSCH

Data Scientist - Time Series Analysis & Forecasting (f/m/div.) Renningen
Feste Anstellung
Vollzeit
Erschienen: vor 2 Tagen Schnelle Bewerbung

excellent communication and documentation skills, experience in mentoring junior colleagues, proven expertise in time series forecasting as well as in at least one of the following fields: neural networks, generalized linear models, recommendation systems, statistics, latent variable models, clustering and anomaly detection, demonstrated experience in working with ML/DL frameworks (e.g. scikit-learn, Keras, TensorFlow, PyTorch, R's forecast package), publications at major conferences or journals are highly appreciated, proficiency in Python (especially in such libraries as Pandas, Numpy, Scipy, statsmodels)



Internship as a Data Scientist in the field of digital transformation

- Design and structuring of databases
- Data visualization with the help of dashboards using <u>PowerBI</u>
- Collaboration and development of predictive analytics (regression analysis, forecasting & machine learning) projects
- Degree in Computer Science, Business Informatics, Statistics, Mathematics, Economics (VWL), Business Administration (BWL), Industrial Engineering or a comparable course of study with existing quantitative affinity

KEY FACTS

- Program start: winter term 2022/23
- Application period: **01.04**. **15.05**.
- 20 30 places
- Selection criteria: GPA (50%) and entrance test (50%)
- Begin only in the winter term possible
- Core modules in English
- Most elective modules in English, some in German
- Small groups, interactive teaching, hands-on learning

PROGRAM STRUCTURE

1st semester: Core modules

Mathematics/Statistics Programming Econometrics of Cross Section and Panel Data Management Science/Operations Research Economic Decision Making & Strategic Interaction

2nd and 3rd semester: Specialization modules

Academic Skills Applied Project Seminars (2 seminars)

Elective modules - Econometrics

Elective modules - Management Science & Business Intelligence

Elective modules - Economic Behavior & Strategy

Elective modules - Free Part (Management, Accounting & Finance, Epidemiology, Sociology)

4th semester: Master's thesis

Master's Thesis Research Colloquium



THE PROGRAM STRUCTURE IN DETAIL



1st Semester: Fundamentals

Mathematics/Statistics

Programming Econometrics of Cross Section and Panel Data Operations Research Economic Decision Making & Strategic Interaction

2nd & 3rd Semester: Specialization

Academic Skills, 2 Applied Project Seminars (offered every semester in every domain); 7 elective modules

Econometrics	Management Science / Business Intelligence	Economic Behavior & Strategy	
Microeconometrics A Microeconometrics B Intro. to Computational Statistics Economic Analysis of Micro Data	Data Analytics Database Systems/Info. Systems Intelligent Information Systems Location Planning & Network Design	Advanced Corporate Finance Advanced Digital Economics Behavioral & Experimental Economics Behavioral Finance	
Data Governance Official Statistics and Survey Methods Mehrebenen- und Panelanalyse Informations- und Datenschutzrecht	Process Mining Programming Operations Research Models & Methods Transport Logistics I Transportl Logistics II	Behavioral Measurement Economics of Education Labor Market Theory Topics in Environmental Economics	

Free Part (Further modules in Management, Accounting and Finance, Epidemiology, Sociology)

4 th Semester: Research		
Master's Thesis	Research Colloquium	

Detailed module descriptions are available on Study Office website (Downloadcenter): <u>QDEM module guide</u>

SCIENTIFIC RESEARCH

Applied project seminars

- Two seminars must be taken
- Seminars available in all specialization areas
- Previous seminar topics:
 - Health Econometrics
 - Empirical Labor Economics
 - Logistics Management
 - Information Systems
 - Topics in Economic Behavior and Strategy

Master's thesis

- In-depth work on an own specific research project
- Duration: 4 months
- Writing a Master's thesis in cooperation with a company or an (international) organization is generally possible

STUDYING ABROAD

- 3rd semester (winter semester) suitable for a stay abroad
- The faculty has more than 50 cooperations with universities around the world
- Recognition of study achievements by the study office (in case of similarity in content and scope)
- ERASMUS application usually in November for the winter semester in the following academic year (see <u>https://erasmus.wiwi.uni-mainz.de/</u>)
- For more information on study abroad opportunities, the International Office is also available (see <u>https://www.studium.uni-mainz.de/studium-im-ausland/</u>)

ADMISSION REQUIREMENTS

• English language skills

 \rightarrow B2 level

→ Comprehensive information about the possible forms of proof can be found on the <u>QDEM website</u>

Bachelor's degree

→ 18 ECTS in management/economics

→ 19 ECTS in mathematics/statistics/econometrics/quantitative empirical methods

Entrance test

ENTRANCE TEST

• Test specifics:

- \rightarrow Electronic test
- \rightarrow 90 minutes
- \rightarrow online format
- → <u>Next date</u>: June 21st, 2024 (12:00 14:00, UTC +2)

• Focus of the test:

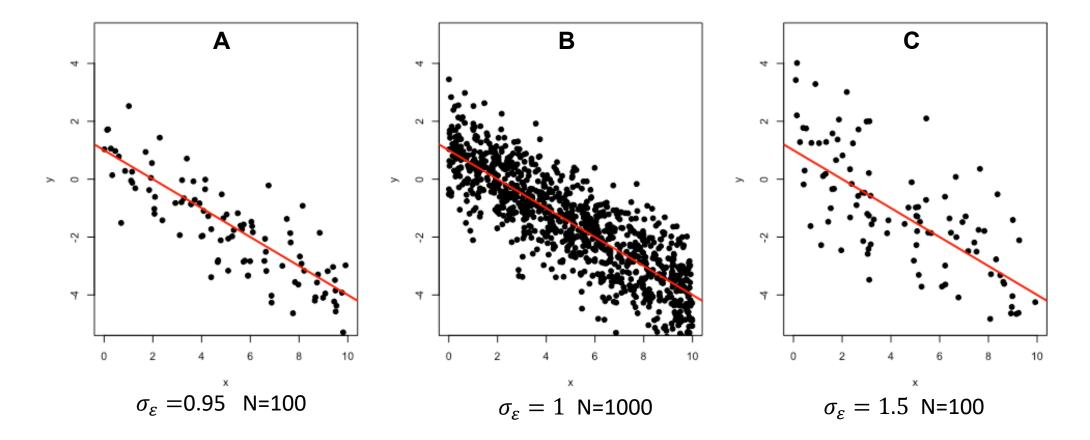
- \rightarrow Conceptual understanding
- → Abstraction from specific notation
- "Sample Material" and references to textbooks available on the homepage

ENTRANCE TEST

Content:

- Analysis (differentiation, integration, optimization)
- Linear algebra (matrix notation, operations, system of linear equations)
- Stochastic/probability theory (random variables, convergence)
- Descriptive statistics
- Estimation/testing
- Multiple regression analysis
- Algorithms (control structures, "reading")
- Microeconomic foundations (supply/demand, costs/profits, utility/preferences, market models)
- Game theory

For the three samples below, a regression analysis is carried out to estimate the model $y_i = \beta_0 + \beta_1 x_i + \varepsilon_i$. Which sample leads to the smallest standard error for the estimate of β_1 (A, B or C)?



Run the following program with paper and pencil. Which value for b will be returned?

 $S \leftarrow 9$ $b \leftarrow S$ $n \leftarrow 0$ 4 while n < 2 do $\begin{bmatrix} b \leftarrow \frac{1}{2}(b + S/b) \\ n \leftarrow n + 1 \end{bmatrix}$ 7 return b

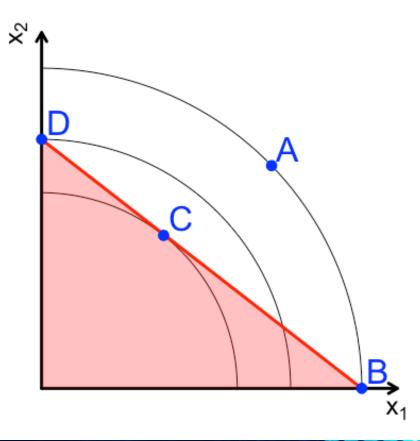


Carry out the following matrix operations.

$$\begin{bmatrix} 1 & 2 & 3 \end{bmatrix} \times \begin{bmatrix} 4 \\ 5 \\ 6 \end{bmatrix} =$$

$$\begin{bmatrix} 1\\2\\3 \end{bmatrix} \times \begin{bmatrix} 4 & 5 & 6 \end{bmatrix} =$$

The diagram shows the indifference curves of an ordinary consumer in a two-product setup (x_1, x_2) and the budget constraint. Which product-bundle will the consumer choose (A,B,C or D)?

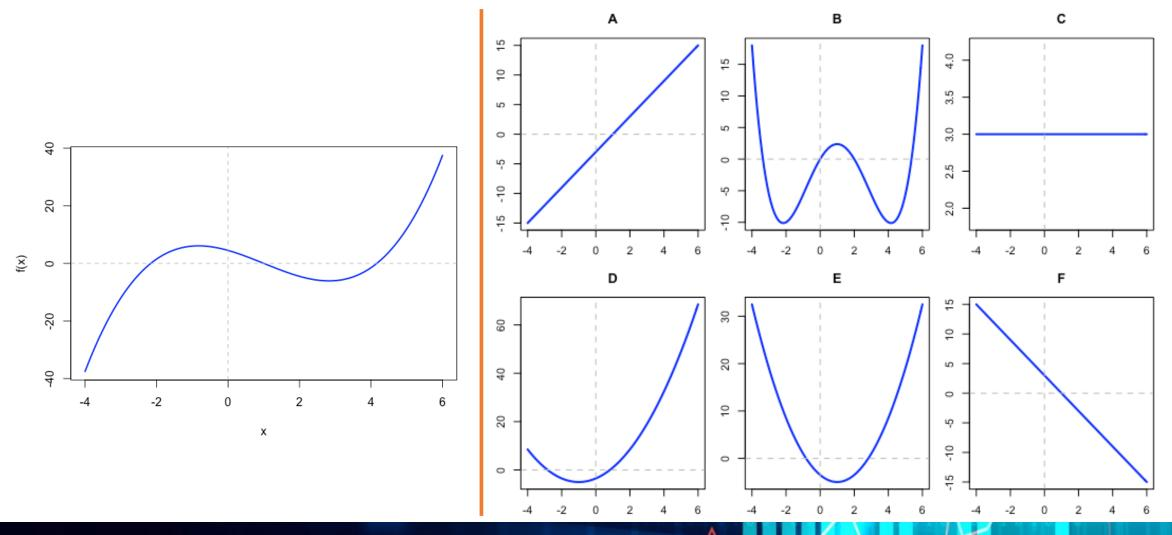


Simon and Laura want to go out for dinner. Simon prefers pasta, Laura prefers potatoes. Both would love to go out to eat together. There is no restaurant in your city that offers both pasta and potatoes. There is only a pasta house and a potato house. The table shows the payoffs (Simon / Laura).

		Laura	
		potatoes	pasta
Simon	potatoes	2/4	0/0
	pasta	1/1	4/2

- 1. If possible, determine the Nash equilibrium(s) in pure strategies.
- Assume that Simon can credibly commit to a decision in front of Laura. Now determine the Nash equilibrium by backward induction (Hint: map the new situation in a sequential game)

Consider the following function plot. Which plots (A-F) show the first and second derivative of the function?



WHY QDEM?

- It is fun working with data and data-analytical skills are increasingly demanded on the labor market
- Interesting topics, up-to-date methodical training with a high degree of flexibility
- Committed, research-active and internationally visible lecturers
- An inspiring, interdisciplinary environment at the JGU and the GSME
- International student body
- Dynamic economic and political environment in the Rhine/Main area (ministries, central banks, Destatis, international companies)
- High reputation of the program among public institutions and private-sector companies (see testimonials on the QDEM website: <u>https://en.wiwi.uni-mainz.de/master-of-science-in-quantitative-decision-making-in-economics-and-management/</u>)

DO YOU HAVE QUESTIONS? FEEL FREE TO CONTACT US

LINK TO OUR HOMEPAGE

EMAIL

PROF. THORSTEN SCHANK SCHANK@UNI-MAINZ.DE

DANIELA MAIER M.SC. QDEM@UNI-MAINZ.DE



WE ARE LOOKING FORWARD TO YOUR APPLICATION!





LINKS USED IN THE PRESENTATION

Employment possibilities:

Data Scientist – Google

Data Scientist, Time Series Analysis & Forecasting (f/m/div.) – Bosch

Operations Research Scientist (m/f/d) - DELMIA Quintiq

Oxford Economics Jobbörse

Daimler: Daimler Jobbörse

